	Year 5 maths – Summer 2 Week beginning: 4.5.20 – Measures					
Theme	Convert units of length (cm and mm) (Lesson 1 of 3)	Convert units of length (cm and m) (Lesson 2 of 3)	Convert units of length (m and km) (Lesson 3 of 3)	Solve problems by converting units of length (inches/feet and cm)	Convert units of mass (kg and g)	
Factual fluency (to aid fluency)	Recap identifying decimal numbers <u>here</u> .	Recap place value in decimal numbers <u>here</u> .	Recap ordering decimals <u>here</u> .	Recap ordering decimals <u>here</u> .	Recap comparing decimals <u>here</u> .	
Problem/ activity of the day	(Lesson 1 resources below) MAKING LINKS: We learnt about measurements in year four. THINK: (support below) Can you help me with this problem? 1) Measure the pencil and the Lego man in millimetres. 2) What is the height of each in centimetres? SEE: (model below) See video here. DO: Use what you have learnt today to solve the problems below.	(Lesson 2 resources below) MAKING LINKS: Yesterday we learnt about converting between centimetres and millimetres. THINK: (support below) Can you help me with this problem? With the height of each tree using the same unit. Apple tree 600 cm Oak tree 4.8 m Pear tree 516 cm SEE: (model below) See video here DO: Use what you have learnt today to solve the other problems below.	(Lesson 3 resources below) MAKING LINKS: Yesterday we learnt about converting between metres and centimetres. THINK: (support below) Can you help me with this problem? 6.7 km left are the distances travelled by some delivery vans. Write the distances travelled using the same units. SEE: (model below) DO: Use what you have learnt today to solve the other problems below.	(Lesson 4 resources below) MAKING LINKS: Yesterday we learnt about converting between metres and kilometres. THINK: (support below) Can you help me with this problem? I'm looking for a new rug for my house. It should be no longer than 80 cm and no wider than 50 cm. I found this one on the internet but the measurements are in inches. Should I buy it? RUG FOR SALE 40 inches long 24 inches wide SEE: (model below) See video. DO: Use what you have learnt today to solve the other problems below.	(Lesson 5 resources below) MAKING LINKS: We learnt about converting between inches, feet and centimetres. THINK: (support below) Can you help me with this problem? These strawberries weigh 80 grams. Ria thinks this is 0.8kg. Is she correct? SEE: (model below) See video here. DO: Use what you have learnt today to solve the other problems below.	
Methods, tips, clues & checks	Day 1 resources and answers (below)	Day 2 resources and answers (below)	Day 3 resources and answers (below)	Day 4 resources and answers (below)	Day 5 resources and answers (below)	




DAY 1 RESOURCES:

THINK:

1)Measure the pencil and the Lego man in millimetres.

2) What is the height of each in centimetres?

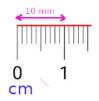


SEE: Watch the video here.

Millimetres

The important thing to remember is 1cm = 10 mm.

The pencil is 45mm and the Lego man is 22mm.



Centimetres

There are 10 millimetres in a centimetre, so 1 mm represents one tenth of a centimetre or 0.1 cm.

Pencil

10 mm = 1 cm 1mm = 0.1 cm 40 mm = 4 cm 5 mm = 0.5 cm The pencil is 4.5 cm.

Lego man

10 mm = 1 cm 1mm = 0.1 cm 20 mm = 2 cm 2 mm = 0.2 cm The Lego man is 2.2 cm.

Another method

Turn cm into mm by **multiplying by 10**. 2.2cm x 10 = 22 mm

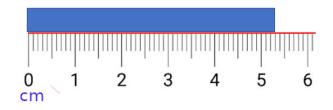
Turn mm into cm by dividing by 10.

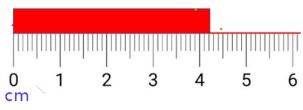
45mm $\div 10 = 4.5$ cm

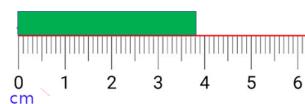
For more, look at this <u>link</u> and here's another.

<u>DO:</u>

1. What is the length of each block in a) millimetres and b) centimetres?







- 2. I have a ribbon that is 20cm long. I cut off 70 mm. How long is my piece of ribbon now?
- 3. A plant is 45cm tall. I cut off 17mm. How tall is it now?

Deepening:

Write an explanation of your method for a) converting 5.8 cm into mm and b) converting 93 mm into cm.



DAY 2 RESOURCES:

THINK:

Write the height of each tree using the same unit.

Apple tree	600 cm	
Oak tree	4.8 m	
Pear tree	518 cm	

SEE: See video here

Let's start with centimetres.

Apple tree is done (600 cm) and pear tree is done (518cm).

Oak tree 4.8m = 4m + 0.8m

There are 100 cm in one metre. If we split a metre into ten equal pieces then each piece would be 10 cm long, so one tenth of a metre is 10cm.

$$1 \text{ m} = 100 \text{ cm}$$
 $0.1 \text{ m} = 10 \text{ cm}$
 $4 \text{ m} = 400 \text{ cm}$ $0.8 \text{ m} = 80 \text{ cm}$

The oak tree is 480cm.

Now let's look at metres.

Oak tree is done 4.8m

Apple tree 600 cm

100 cm= 1m

600 cm = 6 m

The apple tree is 6m.

Pear tree 518 cm. You can break this

into: 500+10+8 cm 100 cm = 1m

500 cm = 5m

10 cm = 0.1 m

1cm = 0.01 m

8 cm = 0.08 m The pear tree is 5.18 m

Another option is metres and centimetres

The oak tree is 4.8 m. We can split this into 4m and 80cm. The pear tree is 518 cm so we can split it into 5m and 18 cm.

You can also turn m to cm by **multiplying by 100** and turn cm to m by **dividing by 100**. Like yesterday, you can look at this link and here's another.

DO:

- 1. Jack is 1m 80 cm tall. How tall is he in:
 - a) centimetres
 - b) metres?
- 2. A door is 280 cm in height. How tall is it in:
 - a) metres and centimetres
 - b) metres?
- 3. A lorry is 4.6 m long. How long is it in:
 - a) metres and centimetres
 - b) centimetres?
- 4. A fence is 809cm long. How long is it in:
 - a) metres and centimetres
 - b) centimetres?
- 5. A building is 14.6m tall. How tall is that in:
 - a) metres and centimetres
 - b) centimetres?
- 6. My friend is 1m 64 cm tall. How tall is she in:
 - a) metres
 - b) centimetres?

Deepening:

A 1.2 m ribbon and a 90 cm ribbon are joined by overlapping the ends and gluing them together. The total length of ribbon needs to be 195 cm long.

How much should the two pieces overlap?



DAY 3 RESOURCES:

THINK:					
	DELIVERY	6.7 km	Here are the		
	IL.		distances		
	DELIVERY	6 km 70 m	travelled by		
	BELIVEIII	O KITI / O TIT	some delivery		
			vans. Write the		
	DELIVERY	6007 m	distances		
	6	0007 111	travelled using		
			the same units .		

DO:

Convert these measurements.

- 1. 4.6km = ...km and ...m
- 2. 7km 100m = m
- 3. 8400m = km
- 4. 1.02km = km andm
- 5. 4km 50m = ... m
- 6. 9040m = ... km
- 7. 4008 m = ... km and ... m
- 8. 6 km 4 m = ... km
- 9. 8 km 3m = ...m

Top tips:

1km = 1000m 100m = 0.1km 10 m = 0.01km 1m = 0.001 km SEE:

2. Complete the table showing how far the children ran.

	kilometres and metres	kilometres	metres
James	4km 500m		
George		4.05km	
Isla			4005m

Deepening:

1. Sarah thinks 6km 3m is 6.03km. Is she correct? Explain why or why not.



<u> </u>			
van	kilometres and metres	kilometres	metres
SLIDER STATE OF THE STATE OF TH	6.7km = 6km + 0.7km There are 10 lots of 100m in 1000m, so 100 m is one tenth of a kilometre. 0.1 km = 100m 0.7km = 700m This van travelled 6 km 700m.	6.7 km	6.7 km = 6 km + 0.7 km 1km = 1000m 6km = 6000m 0.1km= 100m 0.7km = 700m This van travelled 6700m.
DELIVERY	6 km 70 m	6km 70m There are 100 lots of 10m in 1000m, so 10m is one hundredth of a kilometre. 10m = 0.01km 70 m = 0.07 km This van travelled 6.07km.	6km 70m 1km = 1000m 6km = 6000m This van travelled 6070m.
DELIVERY	6007m = 6000m+7m 1000m=1km 6000m = 6km This van travelled 6km 7m.	6007 m = 6000m+7m 1000m = 1km 6000m = 6km There are 1000 lots of 1m in 1000m so 1m is one thousandth of a kilometre. 1m = 0.001km 7m = 0.007 km This van travelled 6.007km.	6007 m

DAY 4 RESOURCES:

THINK:

I'm looking for a new rug for my house. It should be no longer than 80 cm and no wider than 50 cm. I found this one on the internet but the measurements are in inches. Should I buy it?

RUG FOR SALE

40 inches long 24 inches



Top tip -1 inch = approximately 2.5cm

SEE:

1 inch = 2.5 cm

We can use this fact to work out other facts by multiplying.

For example:

1 inch = 2.5 cm

2inches = 5cm

4 inches = 10 cm

8 inches = 20 cm

10 inches = 25 cm

I can also use addition to help me.

5 inches = 4 inches+linch

5 inches = 10cm + 2.5 cm

5 inches = 12.5 cm

What others can you work out?

Watch the video.

Let's start with the length of 40 inches and multiply to find new facts.

1 inch = 2.5 cm10 inches = 25 cm

40 inches = 100 cm

OR

1 inch = 2.5 cm4 inches = 10 cm 40 inches = 100 cm

This rug is 100cm long or 1m.

Now let's look at the width 24 inches.

I'll split this into 20 inches and 4 inches to make it easier.

1inch = 2.5 cm10 inches = 25 cm 20 inches = 50 cm 1 inch = 2.5 cm2 inches = 5 cm 4 inches = 10 cm

Altogether that's 60 cm so the rug is 60cm wide.

Unfortunately, this rug is too large for my house. I'll have to look for another one!

DO:

Write these measurements in **centimetre**s using the fact linch = 2.5cm.

- 1. 30 inches
- 2. 100 inches
- 3. 3 inches
- 4. 25 inches

Another measurement is "feet." One foot is 12 inches.

- 5. A) Work out 2 feet 4 inches in inches.
 - B) Work out 2 feet 4 inches in centimetres.
- 6. A) Work out 50 inches in feet and inches. (Clue: how many lots of 12 in 50?)
 - B) Work out 50 inches in centimetres.

Deepening:

Now trying working the other way.

How many inches is 230 cm? How many feet and inches is that?

What is 445 cm in inches? What is that in feet and inches?



DAY 5 RESOURCES:

THINK:

These strawberries weigh 80 grams. Ria thinks this is 0.8kg. Is she correct?



SEE: See video here.

We know that 1000g = 1 kg.

We would need 10 lots of 100g to make 1000g, so **100g is one tenth** of a kilogram.

$$0.1$$
kg = 100 g 0.8 kg = 800 g

We would need 100 lots of 10g to make 1000g, so **10g is one** hundredth of a kilogram.

$$10g = 0.01kg$$


80g = 0.08kg

So Ria is incorrect. 80g is **eight hundredths** of a kilogram which we can write as **0.08kg**. Her answer 0.8 kg is **eight tenths** of a kilogram which is **800g**. That would be a lot of strawberries!

<u>DO:</u>

Write each mass in kilograms.

- 1. 20g
- 2. 50g
- 3. 70g



Write each mass in grams.

- 7. 0.04kg 8. 0.06kg 9. 0.03kg 10. 0.2 kg 11. 0.9kg
- 12. 0.8kg

Deepening:

A football weighs 0.4 kg.

Three footballs weigh the same as eight cricket balls.

How many grams does a cricket ball weigh?



ANSWERS:

<u>Day 1:</u>

DO:

- 1. a) 53mm b) 5.3cm
- 2. b)42 mm b) 4.2cm
- 3. a) 38 mm b) 3.8cm
- 4. 13cm
- 5. 43.3 cm

Deepening Own answer

Day 2:

DO:

1.a 180cm b 1.8m 2. a 2m 80cm b 2.8m

3. a 4m 60cm b 460cm

4. a 8m 9cm b 8.09cm

5 a 14m 60cm b1460cm

6 a 1.64m b 164cm

Deepening 15cm



ANSWERS:

Day 3:

DO:

- 1. 4km 600m
- 2. 7100m
- 3. 8.4km
- 4. 1km 20m
- 5. 4050m
- 6. 9.04km
- 7. 4km 8m
- 8. 6004km
- 9. 8.003 km

	kilometres and metres	kilometres	metres
James	4km 500m	4.5km	4500m
George	4km 50m	4.05km	4050m
Isla	4km 5m	4.005km	4005m

Deepening:

Sarah is incorrect. It should be 6.003km. 1m in one thousandth of a metre or 0.001 so 3 m is 3 thousandths of a metre or 0.003. She has written 6.03 km which is 6 km and 3 hundredths of a kilometre (30 m).

Day 4:

DO:

- 1 75cm 2 250cm
- 37.5 cm
- 4 62.5cm
- 5 a) 28 inches b) 70cm
- 6a) 4 feet 2 inches b) 125cm

Deepening:

230cm = 92 inches = 7 feet and 8 inches 445 cm = 178 inches = 14 feet and 10 inches

<u>Day 5:</u>

<u>DO:</u>

- 1. 0.02 kg
- 2. 0.05kg
- 3. 0.07kg
- 4. 500g = 0.5kg
- 5. 300g = 0.3kg
- 6. 250g = 0.25kg
- 7. 40g
- 8. 60g
- 9. 30g
- 10. 200g
- 11. 900g
- 12. 12
- 13. 800g

Deepening:

150g