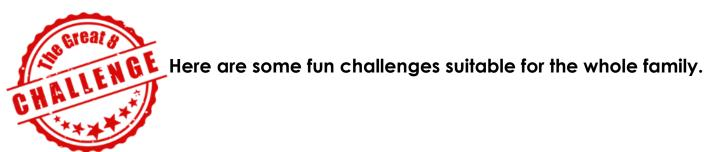
Year 1 Curriculum Summer 2 Week 3				
To do throughout the week				
Wellbeing	Looking after our Mental Health and emotions How are you feeling?- Look at the thermometer to help you Story: In My Heart Activity: Fill in the mood diary for each day. Use a different colour for each emotion.			
Daily Exercise	Keep active! Make sure you do something active each day. Maybe do the exercises <u>here</u> .			
CHALLENGE	The Great 8 are fun challenges suitable for the whole family. See below.			

Here are the curriculum activities for the week. You can do in any order you choose. Try to do these this week as next week's activity will follow on in each subject.


	Do all animals have legs?		
Science	What different types of animals do you know?		
	 Look at, at least, two of the animal <u>videos</u>. 		
	 If some animals do not have legs, how do they move? 		
History	Local History	Resource	
	 Has London always looked the same? 		
	 Look through the <u>pictures</u> of London over the years. 		
	 Can you make a table to record what has changed and what has 		
	stayed the same?		
	Countries	Support	
	 Let's see <u>here</u> what you remember about the different countries we 		
	have covered so far. Which statement is true or false? Correct the false statements.		
Geography	What does human and physical features mean? Can you spot		
Geography	which of the pictures below are physical and which are human		
	features? (See support session 1).		
	Draw a picture/scenery of the human and physical features found		
	in a city/country you visited.		
	Athletic Strength and Endurance Training - Warm up – <u>watch video</u>	You will need:	
	Activity 1 – Train like a Professional Sportsman or Sportswoman!	A safe space to	
	<u>Watch video</u>	work in A timer, two	
PE	Activity 2 – How strong is your lower body? Watch video	light household	
	Activity 3 – How strong is your upper body? Watch video	items to use as	
	Repeat the activities throughout the week to see how your endurance	weights e.g.	
	and strength improves	food tins	
	How and why do religious people thank God?		
RE	Religious people all over the world thank God through praying and si	nging.	
	Listen to the song All things bright beautiful. Missel and a second listen to the sold for 2 and 5 and		
	What are some things that religious people would thank God for? About the last of the March of the Marc	You will need:	
	Abstract art with Wassily Kandinsky Have a look at the pictures below by artist Wasilly Kandinsky. What	Paper	
Art	shapes and colours can you see? How do they make you feel?	Mark making	
	If you can, watch this <u>video</u> about the artist.	materials	
	Make your own drawing or painting using Kandinskys work for	Scissors	
	inspiration. If you wanted, you could make a collage using bits of	Glue	
	coloured paper from magazines or newspapers or even try adding	Coloured paper *Support	
	coloured bottle tops or other unwanted items to make it 3D.	300001	
	Why not play your favourite music whilst you work – it may inspire		
	you to create something incredible!		
	Staying safe online		
Computing	Think about ways we have learned to stay safe when we are on the I	nternet.	
	 Play <u>Interland</u>, Google's game that teaches you how to stay safe. 		
	Explore the <u>Be Internet Awesome website</u> and discuss the <u>safety tips</u> years.	with your	
	parent/ carer.		



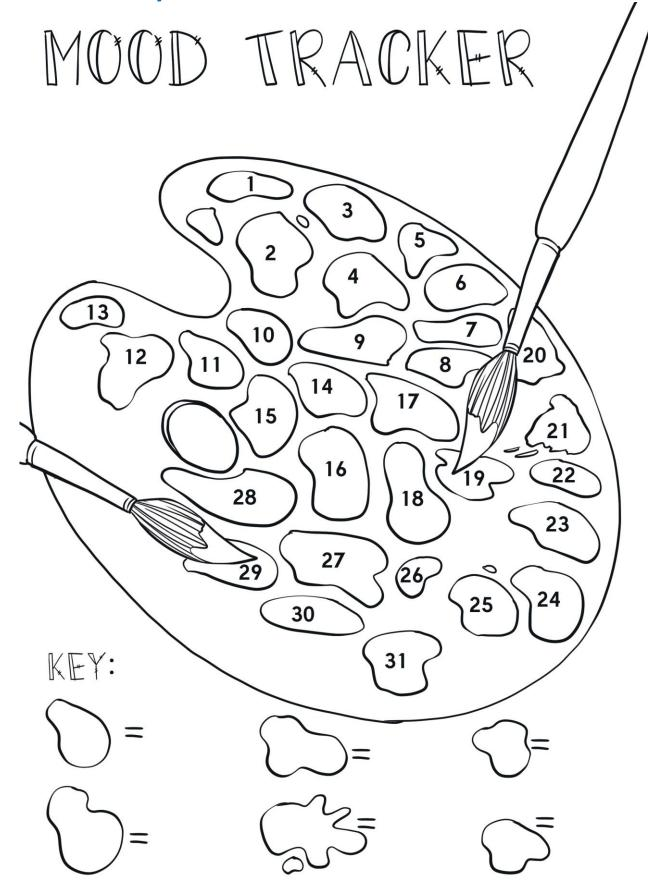


Summer 2 Week 3			
1. To talk about	What would happen if we all looked the same?		
2. To do	Sit and meditate for one minute in silence. Can you stop your thoughts?		
3. To investigate	Can an egg float?		
4. To find out more about	Someone who changed the world.		
5. To design	A new cereal		
6. To learn	How to sign your name in sign language		
7. To draw	Your favourite animal		
8. To create	Toilet roll figure. Use the empty roll and create a new figure- animal, superhero, alien etc.		


Feelings Thermometer



Mood Diary



History - Resource



Geography - Support

Question:

Which statements are true or false? Correct the false statements.

- 1. London is a country.
- 2. Kenya is in Asia.
- 3. Mount Fuji is in Japan.
- 4. Physical features means everything that humans have made.

Answer:

- 1. False-London is a city in the UK.
- 2. False-Kenya is in the continent of Africa.
- 3. True-Mount Fuji is in Japan. It is the tallest peak of Japan.
- 4. False-Physical features are what occurs naturally on the earth surface.

Sort these pictures into physical and human features.



Physical Features (naturally-created features)	Human Features (built by humans)



Art -Abstract art with Wasilly Kandinsky



Circles in a circle 1923

Soft Hard - 1927




Composition V111 - 1923



Schaukeln 1925



Squares with Concentric Circles by Wassily Kandinsky 1913



You could try making several versions of this and putting them together to make one big piece of artwork!



