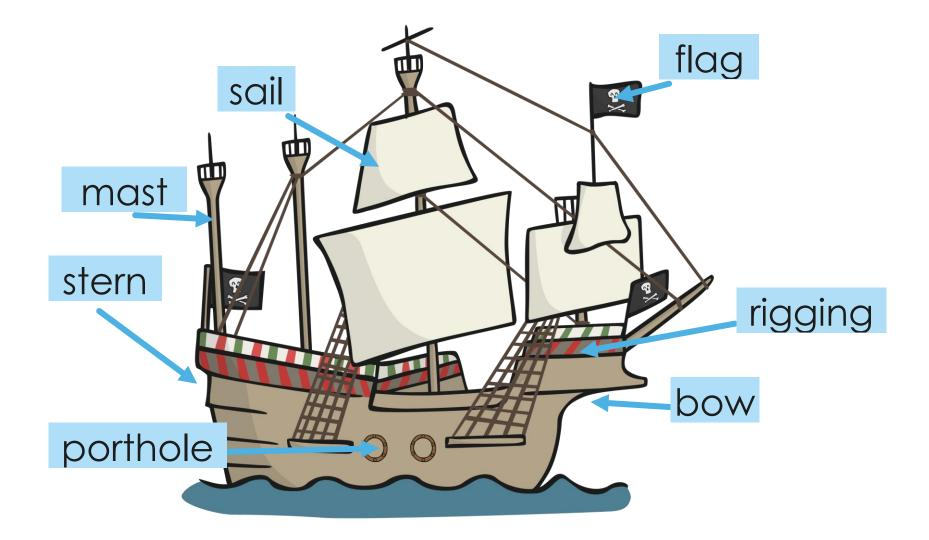


Writing: Reception-Summer 1 Week 4					
	Day 1 Activity	Day 2 Activity	Day 3 Activity	Day 4 Activity	Day 5 Activity
	Design a setting	Write a description	Plan a story	Write a story	Write a letter
Writing	This week we are learning all about pirates! There is a real-life pirate ship in London called The Golden Hinde- watch this <u>video</u> to have a look around. Design your own amazing pirate ship for some pirates to move in to. Add lots of exciting features and label them. You can have a look at your teacher's plan for some ideas.	The pirate crew is trying to choose which pirate ship they want to buy. You have to persuade them to choose your ship by writing a fantastic description. Use lots of adjectives and exciting language so they pick yours!	Listen to the story of <u>The Night</u> <u>Pirates.</u> Talk about the adventures they went on with someone in your family. You are going to use your imagination to plan a new adventure for the pirates. Where could they go? What will the problem be? What will the solution be? Use the planning template to draw pictures to plan your story.	Use your story plan that you completed yesterday to orally tell your story to someone in your family. Write your story down using story language and adjectives to make it a super exciting pirate adventure!	Oh no! Your Class Bear has been kidnapped by cheeky pirates and they have sent us a message in a bottle It says they will only send Fred back if we write them a letter to say why he is so special to us. Write a letter to the pirates to ask them to return your Class Bear safely. If you put your message in a bottle and leave it outside, it might disappear overnight
esources	Resource 1a	Resource 2a	Resource 3a	Resource 4a	Resource 5a
	Modelled pirate ship	Modelled ship description	Planning template blank	Modelled story	Pirate letter and picture
	Resource 1b		Resource 3b	Resource 4b	Resource 5b
2	Pirate ship template/outline		Modelled plan	Story language word bank	Modelled letter




#### Resource 1a- Modelled pirate ship





# Resource 1b- Optional pirate ship template





# Resource 2a- Model pirate ship description

#### <u>Example</u>

My pirate ship is big and brown. It has gigantic sails that are white. It is strong and moves very fast in the sea....

### <u>Challenge</u>

Hey pirates- are you looking for a super cool new ship? You should buy my pirate ship because it is as big as a mountain. It has large white sails that make the ship move very fast in the water. The wood is so strong, so it will never be broken by cannonballs. But that's not all... you can fit a lot of people on my ship. The ship...




# Resource 3a- Planning template

Setting	
Problem	
Solution	




# Resource 3b- Modelled plan





#### Resource 4a- Modelled story



#### <u>Example</u>

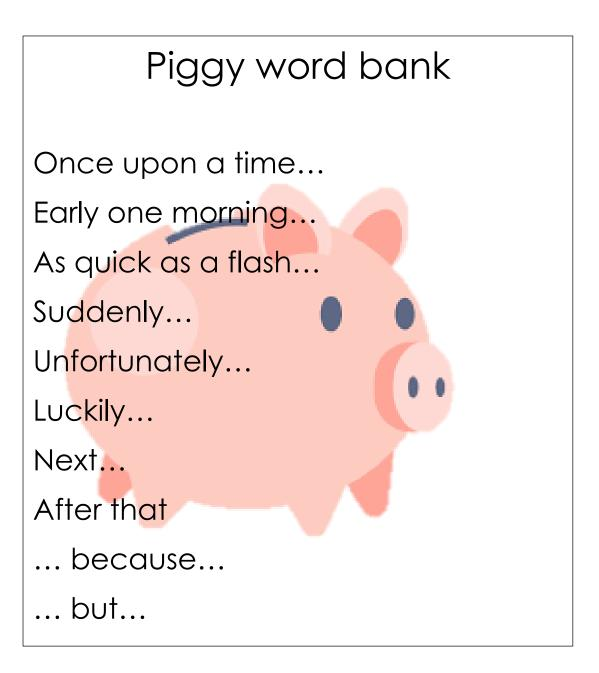
One day, the pirate ship flew to the mountains. It went over the mountain. Suddenly... crash! It got stuck on the top! The pirates said "oh no!"

## <u>Challenge</u>

One bright day the Night Pirates climbed aboard their creaky old pirate ship and flew off on adventure. They soared high over the clouds towards the mountains which were as pointy as a vampire's tooth. Suddenly... crash! The old wooden ship was stuck on the very top of the tallest, pointiest mountain. "Shiver me timbers!" shouted the captain...



## Resource 4b- story language word bank





#### Resource 5a- Pirate letter and picture

To Reception, Arrrr! We have taken your special bear ... Fred! If you want him back, you must serd Us quetter... From Captain Bluebeard and his crew.



## Resource 5b- Modelled letter

#### <u>Example</u>

Dear Captain Bluebeard,

Please send Fred back. We need him at school! He helps us to learn. Fred is funny. We miss him...

<u>Challenge</u>

Dear Captain Bluebeard,

Please send Fred back! We need him at school to help us with our phonics- but that's not all. Fred is our kind friend and he always makes us laugh. I miss Fred's soft and snuggly fur and his smiling mouth. Also...

